



# Wadi

 Unknown macro: 'html'

Excuse the ads! We need some help to keep our site up.

 Unknown macro: 'html'

## List

- [Wadi](#)
  - [Prerequisites](#)
  - [Run](#)
  - [Running Wadi With NodeFuzz](#)
- [Related site](#)

## Wadi

- **Wadi Windows 10 Microsoft Edge Fuzz** .
- **Wadi (Winappdbg) (Python Twisted)** .
  - Edge "MicrosoftEdgeCP.exe", "RuntimeBroker.exe" "MicrosoftEdge.exe" .
  - Google PyV8 .
- **Wadi** , .
- **Wadi** , **Wadi** .

## Prerequisites

- **Wadi** .
  - Python winappdbg by Mario Vilas "pip install winappdbg" - <http://winappdbg.sourceforge.net/Downloads.html>
  - Distorm disassembler. <https://distorm.googlecode.com/files/distorm3-3.win-amd64.exe> OR <https://github.com/gdabah/distorm>
  - Google Pyv8 Engine Windows. <https://code.google.com/p/pyv8/downloads/list>
  - Twisted "pip install twisted" - <https://pypi.python.org/pypi/Twisted>

## Run

### Command

```
wadi.py [Grammar File] [PORT]
- The javascript Grammar file.
- Port for the web server to listen on.
```

## Running Wadi With NodeFuzz


- wadi-nodefuzz-module.js randoms.js NodeFuzz Modules .

### Command

```
node nodefuzz.js -m ./Modules/wadi-nodefuzz-module.js -c [CONFIG]
```

## Related site

- <https://github.com/sensepost/wadi>

 Unknown macro: 'html'